Nordic CCM Market Report: 2024 Week 12

*For more information on the EPR and other published data consult the EPR Handbook

General Remark

This week sees an overall change for the Nordic CCR of -2.08 M€, a change of 2.68 M€ on the Hansa/Baltic border, and a change of -0.24 M€ for the external areas, resulting in a change of 0.35 M€ for the entire SDAC area.

This week shows negative SEW results for the Nordics, but a SEW gain for the entire SDAC area. From Monday to Friday, the results show a positive impact on the total SDAC SEW. This is because FB manages a higher flow to the continent, which shift welfare to the Hansa borders and the continent.

On Saturday and Sunday the welfare becomes negative. This is due to the Sauda transformers in NO2 limited flow to NO5 and from the continent to avoid overloads, which caused a lower SEW but provided higher operational security.

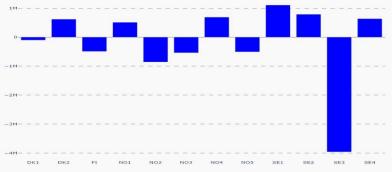
Nordic CCR Socio-economic Welfare Result (M€)

	DI	NO	05		0
	DK	NO	SE	FI	Sum
Congestion	0.30	-1.04	-8.87	-0.24	-9.85
Income	0.30	-1.04	-0.07	-0.24	-9.00
Consumer	1.05	4.00	2.60	-2.04	3.79
Surplus	1.95	1.28	2.00	-2.04	3.79
Producer	1 70	0.02	4.04	1.80	2.07
Surplus	-1.73	-0.93	4.84	1.60	3.97
Sum	0.52	-0.69	-1.42	-0.49	-2.08





Socio-economic Welfare change per Nordic BZ (M€)



Data Quality

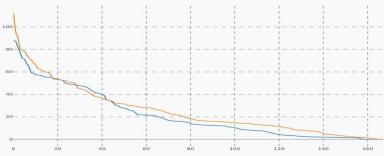
	18/03	19/03	20/03	21/03	22/03	23/03	24/04
	Mon	Tue	Wed	Thu	Fri	Sat	Sun
Substituted IGMs	0	0	0	0	0	0	0
IVA Provision	0	0	0	0	0	0	0
Accepted Domain	100	100	100	100	100	100	100
	%	%	%	%	%	%	%

*IVAs can be viewed be viewed on JAO under validation reductions

Nordic Prices – Weekly Average

	FB Price (€/MWh)	NTC Price (€/MWh)	FB-NTC Price (€/MWh)	FB-NTC Price (%)
DK1	59.73	62.47	-2.74	-4.38
DK2	62.20	65.63	-3.43	-5.23
FI	57.76	55.97	1.79	3.20
NO1	56.36	58.20	-1.84	-3.16
NO2	54.83	58.20	-3.37	-5.79
NO3	55.06	51.93	3.13	6.02
NO4	52.34	48.46	3.88	8.01
NO5	59.47	59.60	-0.13	-0.21
SE1	52.59	49.50	3.08	6.23
SE2	52.55	49.50	3.05	6.16
SE3	56.35	56.31	0.04	0.08
SE4	56.77	64.80	-8.04	-12.40

Nordic Prices – Duration Curve (€/MWh)



Nordic Net Position

FINGRID



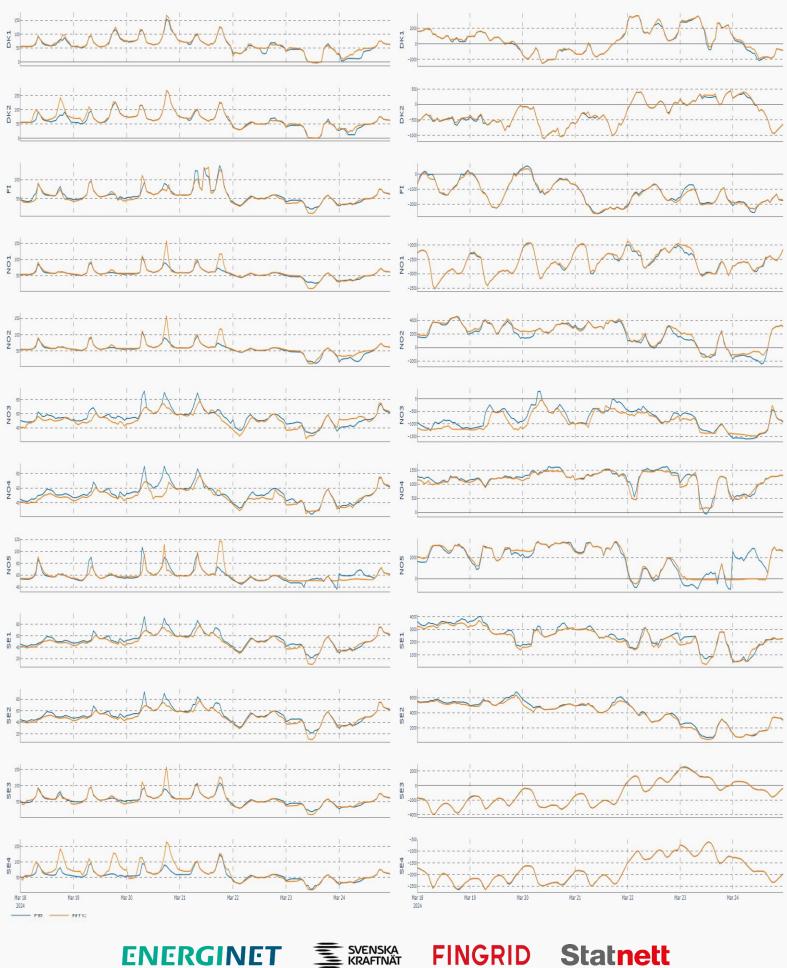
Statnett





Nordic Price per Bidding Zone (€/MWh)

Nordic Net Position per Bidding Zone



ENERGINET



